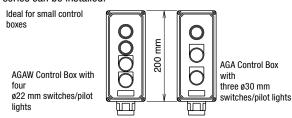
AGNW Series Control Stations

IP65 Waterproof Aluminum Control Stations for ø22 mm Switches/Pilot Lights

AGAW control stations are designed for mounting IDEC \emptyset 22 mm (7/8 inch) switches/pilot lights.

- Various control stations are available from one to four holes with most widely used combinations of switches/pilot lights (contact configurations, voltage, button colors, and nameplates).
- Enclosures only are also available, in which specifically selected TW series can be installed.



· HW series can also be installed



Specifications

Degree of Protection	IP65 (IEC60529)		
(Note)	(Key selector switch: Splash-proof IP54)		
Material (Box)	Aluminum alloy die-cast		
Coating Color (Melamine coating)	Yellow semi-gloss (Munsell 5Y7/1, outside only)		
Rated Insulation Voltage	600V		
Insulation Resistance	5 MΩ minimum		
Dielectric Strength	Between live and dead parts: 2500V AC, 1 minute		
Standard Operating Conditions	Ambient temperature: -25 to +50°C (no freezing) Relative humidity: 45 to 85% (no condensation)		
Style	Wall mount (1 to 4 holes) Pole mount (1 to 4 holes)		
Cable Lead-in (Wall Mount)	Entrance hub 1 to 3 holes: HNA22 G3/4 (22 mm) 4 to 5 holes: HNA33 G1 (28 mm)		
Applicable Switches/Pilot Lights	IDEC ø22 mm TW series		

Note: The degree of protection depends on the switches/pilot lights mounted in the enclosure. When IP65 switches/pilot lights are mounted, the entire control station has IP65 characteristics. (See page 2)

Contact Ratings (Contact Block)

	Rated Insulation Voltage	600V
Contact Block	Rated Thermal Current	10A
COIILACT BIOCK	Contact Ratings by Utilization Category	AC-15 (A600)
	IEC60947-5-1	DC-13

Operational Voltage and Current by Utilization Category

Ope	Operational Voltage		24V	48V	50V	110V	220V	440V
ıτ	AC	AC-12 Control of resistive loads and solid state loads	10A	_	10A	10A	6A	2A
Operational Current	(50/60Hz)	AC-15 Control of electromagnetic loads (>72VA)	10A	_	7A	5A	3A	1A
0peratio	DC	DC-12 Control of resistive loads and solid state loads	8A	4A	_	2.2A	1.1A	_
		DC-13 Control of electromagnets	4A	2A	_	1.1A	0.6A	_

Commor

Minimum applicable load (reference) = 3V AC/DC, 5mA (the applicable range is subject to change according to the operating conditions)

Switch/Pilot Light Mounting Holes

The holes for mounting switches/pilot lights are 22.2 mm in diameter with an anti-rotation notch.

Mounting centers are 50 mm on 2- and 3-hole enclosures, and 36 mm on 4-hole enclosures.

Waterproof Bushing

Four plastic bushings are provided inside the corners for mounting screws to secure the control station on a panel surface.

Lead-in Fittings (Wall Mount)


An entrance hub made of aluminum is supplied for connecting a steel conduit to lead in cables.

1 to 3 holes: With HNA22 G3/4 for 22 mm conduit 4 holes: With HNA33 G1 for 28 mm conduit

HNAG gland hubs for lead in cables are also available.

Stand Pole (Pole Mount)

The pole is made of carbon steel pipe, and the base is made of cast iron. The coating color is the same as the enclosure, yellow (semi-gloss).



Control Stations with Switches/Pilot Lights

The control stations are available with a selected combination of switches/pilot lights as listed below. For the dimensions and mounting centers, see the figures on page 10.

Switch/Pilot Light	Part No.	Specifications
	ABW110 *	Flush, 1NO
Pushbutton	ABW101 *	Flush, 1NC
[PB]	ABW111 *	Flush, 1NO-1NC
	ABW411 *	ø40 mushroom, 1NO-1NC
Pilot Light	APW116D *	Round flush, 100/110V AC
PL (LED)	APW126D *	Round flush, 200/220V AC
Selector Switch	ASW211	Knob, 2-position, 1NO-1NC
Selector Switch	ASW320	Knob, 3-position, 2NO
🐸	ASW2K11	Key, 2-position, 1NO-1NC

Note: Specify a button or lens color code in place of *: Pushbutton: B (black), G (green), R (red) Pilot Light: G (green), R (red), W (white)

Control Stations

Package Quantity: 1

Control	Station	Mounted Switches/Pilot Lights			
Style	Part No.	Symbol	Part No.	NWA Nameplate Legend	
	AGAW1101Y	PB	ABW110B	ON	
Wall Mount	AGAW1102Y	®	ABW411R	Without nameplate	
1 hole	AGAW1105Y	SS	ASW211	HAND-AUTO	
	AGAW1107Y *	SS	ASW2K11	OFF-ON	
Pole Mount	AGAW1101SY	PB	ABW110B	ON	
1 hole	AGAW1102SY	®	ABW411R	OFF	
	AGAW2101Y	(PB) (PB)	ABW110B ABW101R	ON OFF	
	AGAW2102Y	(PB) (PB)	ABW111B ABW111R	ON OFF	
	AGAW2103Y	PL PL	APW116DR APW116DG	Without nameplate	
Wall Mount 2 holes	AGAW2104Y	(PL)	APW126DR APW126DG	Without nameplate	
	AGAW2105Y	PL PB	APW116DR ABW111DR	Without nameplate STOP	
	AGAW2106Y	PL PB	APW126DR ABW111R	Without nameplate STOP	
	AGAW2107Y	(PL) (SS)	APW116DR ASW211	Without nameplate HAND-AUTO	

Degree of protection marked with * is splash-proof IP54.

Control Station		Mounted Switches/Pilot Lights			
Style	Part No.	Sym- bol	Part No.	NWA Nameplate Legend	
	AGAW2108Y	(PL) (SS)	APW126DR ASW211	Without nameplate HAND-AUTO	
Wall Mount	AGAW2109Y *	(P.) (SS)	APW116DR ASW2K11	Without nameplate OFF-ON	
2 holes	AGAW2110Y *	PL SS	APW126DR ASW2K11	Without nameplate OFF-ON	
	AGAW2113Y	(PB) (PB)	ABW110B ABW411R	ON Without nameplate	
Pole Mount 2 holes	AGAW2101SY	B	ABW110B ABW101R	ON OFF	
	AGAW3102Y	(L) (B) (B)	APW116DR ABW110B ABW101R	Without nameplate ON OFF	
Wall Mount 3 holes	AGAW3103Y		APW126DR ABW110B ABW101R	Without nameplate ON OFF	
	AGAW3104Y	B B S	ABW111B ABW111R ASW211	ON OFF HAND-AUTO	
Pole Mount	AGAW3102SY		APW116DR ABW110B ABW101R	Without nameplate ON OFF	
3 holes	AGAW3104SY	(B) (B) (S)	ABW111B ABW111R ASW211	ON OFF HAND-AUTO	
	Wall Mount AGAW4101Y	(P)	APW126DR APW126DG	Without nameplate Without nameplate	
Wall · Pole	Pole Mount AGAW4101SY	(PB) (PB)	ABW111B ABW111R	ON OFF	
4 holes	Wall Mount AGAW4102Y	PL PB	APW126DR ABW111B	Without nameplate ON	
	Pole Mount AGAW4102SY	(PB) (SS)	ABW111R ASW211	OFF HAND-AUTO	

Degree of protection marked with * is splash-proof IP54.

Empty Enclosures

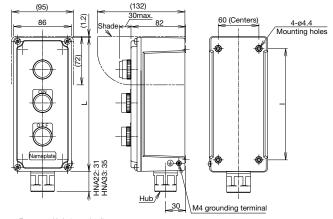
Package Quantity: 1

Style	Part No.	Unit Mounting Hole	Switch/Pilot Light Mounting Centers
1 hole	AGAW211Y	With	
(approx. 0.6 kg)	AGA210Y	Without	Hub HNA22 G3/4 (22mm)
2 holes (approx. 0.6 kg)	AGAW212Y	With	Hub HNA22 S3/4 (22mm)
3 holes	AGAW313Y	With	200
(approx. 0.7 kg)	AGA310Y	Without	Hub HNA22 N G3/4 (22mm)
4 holes (approx. 0.7 kg)	AGAW314Y	With	Hub HNA33 G1 (28mm)
4 holes (approx. 0.9 kg)	AGAW514Y	With	H - + + + +
5 holes	KGNW515Y	With	05 05 05 05 05 05 05 05 05 05 05 05 05 0
(approx. 0.9 kg)	KGN510Y	Without	
An entrance hub is sup 1 to 3 holes: With HNA conduit 4 holes: With HNA conduit	22 2 S S S S S S S S S S S S S S S S S	ffective Depth ins	ide the Enclosure

Dimensions

All dimensions in mm.

AGAW Control Station (Wall Mount)

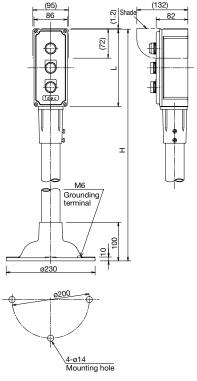


• Entrance Hub (attached) 1 to 3 holes: HNA22 G3/4 (22 mm)
4 holes: HNA33 G1 (28 mm)
Gland hubs for leading in cables are also available.
See page 39 for details.

Part No.	Applicable Cable Diameter (R)		
HNG21	8, 10, 12		
HNAG22	13, 15, 17		
HNAG33	18, 20, 22		

	1 hole	2 holes	3 holes	4 h	oles	5 holes
	211Y (210Y)	212Y	313Y	314Y	514Y	515Y (510Y)
L	150	150	200	200	300	300
I	114	114	164	164	264	264
Weight (Approx.)	0.6 kg	0.6 kg	0.7 kg	0.7 kg	0.9 kg	0.9 kg

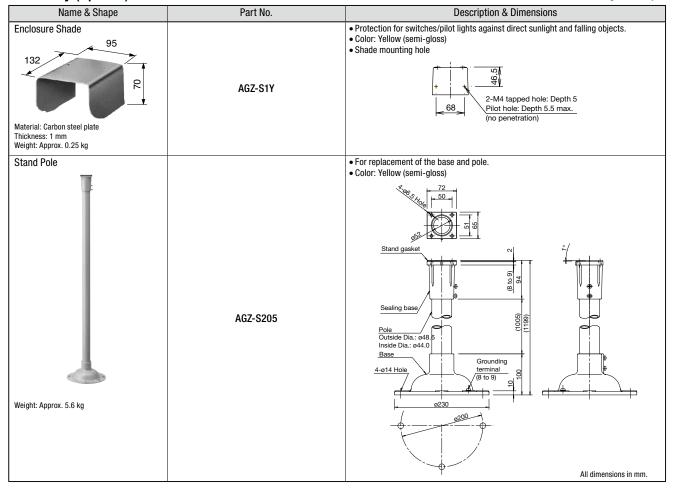
AGAW Control Station (Pole Mount)



	1 hole	2 holes	3 holes	4 holes	4 holes	5 holes
Н	1350		1400		1500	1500
L	150		200		300	300
Weight (Approx.)	6.1 kg		6.2	kg	6.4 kg	6.4 kg

Accessory (Options)

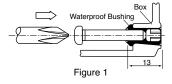
Package Quantity: 1

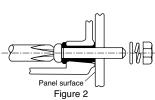


Instructions

Precautions for Mounting on Panel (Wall)

- Insert M4 screws into the waterproof bushings at all four corners inside the box. Push the screws with a screwdriver and penetrate the bushings (Figure 1).
- Thrust the screws into panel holes and secure the screws with nuts (Figure 2). Waterproof characteristics are not affected by piecing the bushings with screws.





Ordering Information

When ordering control stations with switches/pilot lights: Specify the Part No. of the control station.

When ordering enclosures without switches/pilot lights:

Specify the following items.

- 1. Part No. of the enclosure
- 2. Part No. and specifications of the switches/pilot lights to be mounted (lens color, button color, etc.)
- 3. Nameplate
- 4. Lead-in fitting
 - Only when ordering the gland hub for leading in cables, specify the Part No. and the finished cable outside diameter (R).
- 5. Other specifications

Ordering Example



Part No. of Enclosure		AGAW313Y
Switch/Pilot Light and Nameplate	1	APW126DR
	2	ABW210G, with NWA-1
	3	ABW201R, with NWA-2
Lead-in Fitting	4	HNAG22 R15

Note: Any Ø22 mm TW/HW series are selectable. Take into consideration the degree of protection of the switches/pilot light and the effective depth of the enclosure.